

LET THERE BE**DESIGN.**

FEATURES

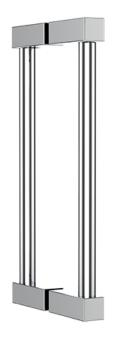
- Premium 304 Grade Stainless Steel
- Solid Mount Construction
- Concealed Installation Hardware
- Solid End Cap provided for side opposite to the door for a seamless look





No Rosette

Medium Rosette



Double Door Handle shown with no Rosette

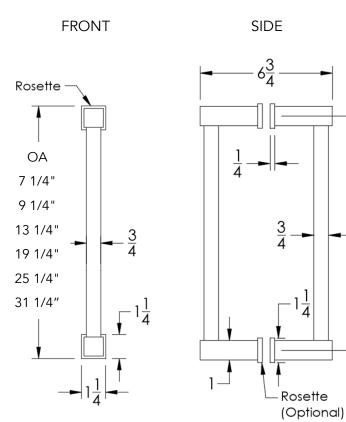
COLLECTION ARTE

DOUBLE DOOR HANDLE

| Model | | Product | Finishes Available |
|-------------------|--------------------------|--------------------------------|---|
| ART-DSD-XX-XX Dou | | uble Door Handle | Multiple finishes available. Over 23 finishes to choose from. |
| FINISHES | Polished (-P) | Antique Copper (-ACOP) | Polished Gold (-PGLD) |
| | Brushed (-B) | Polished Brass (-PBRS) | Brushed Copper (-BCOP) |
| | Brushed Gold (-BGLD) | Matte White (-WHT) | Brushed Rose Gold (-BRGD) |
| | Matte Black (-BLK) | Brushed Modern Bronze (-BMBRZ) | Brushed Black (-BRBLK) |
| | Oil Rubbed Bronze (-ORB) | Glossy White (-GWHT) | Polished Black (-PBLK) |
| | Brushed Brass (-BBRS) | Polished Rose Gold (-PRGD) | Antique Nickel (-ANKL) |
| | Brushed Bronze (-BBRZ) | Unlacquered Brass (-UBRS) | Black Nickel (-NKBL) |
| | Antique Brass (-ABRS) | Polished Nickel (-PNKL) | |




| OA | C2C | No Rosette | Medium Rosette |
|---------|-----|--------------|----------------|
| 7 1/4" | 6" | ART-DSD6-NR | ART-DSD6-MR |
| 9 1/4" | 8" | ART-DSD8-NR | ART-DSD8-MR |
| 13 1/4" | 12" | ART-DSD12-NR | ART-DSD12-MR |
| 19 1/4" | 18" | ART-DSD18-NR | ART-DSD18-MR |
| 25 1/4" | 24" | ART-DSD24-NR | ART-DSD24-MR |
| 31 1/4" | 30" | ART-DSD30-NR | ART-DSD30-MR |



Installation Notes: Center to center hole drilling dimension are same as mentioned in column. Diameter of glass hole for installation is 1/2".

Standard hardware supplied can accommodate glass thicknesses 1/4" to 1/2". Please contact us for custom hardware in case glass thickness exceeds 1/2".



Dimensions in inches

NOTE: Dimensions subject to change without notice.

C2C

6"

8"

12"

18"

24"

30"